

# UPDATE US v. VA Settlement Agreement

Mar 9, 2023

U.S. Department of Justice Civil Rights Division Special Litigation Section

# Background

- Investigation April 2010
- Findings February 2011
- Settlement Agreement Approved Aug 23, 2012
- Implementation / Enforcement 10+ years
- GOALS: Integration
   Self-determination
   Quality services

# Background

"To prevent the unnecessary institutionalization of individuals with ID/DD and to provide them opportunities to live in the most integrated settings appropriate to their needs."

Section III. A. of Settlement Agreement

"To ensure that all services for individuals receiving services under this Agreement are of good quality, meet individual needs, and help individuals achieve positive outcomes in all domains of life."

Section V. A. of Settlement Agreement

## **DOJ Actions**

- Meet with Stakeholders
- Review Data, Documents, Records
- Meet with Virginia Leadership
- Meet with Independent Reviewer-Donald Fletcher
- Status Conferences with the Court

## Is DOJ still here?

YES

 Settlement Agreement was anticipated to end June 30, 2021.

 But the Settlement Agreement does not end until Virginia reaches compliance.

# 2 PARTS: (1) DATES (2) AGREEMENT TOPICS

#### PART 1: DATES

- 3/11/21 Court extended the anticipated end of the Consent Decree to July 1, 2022
- 3/18/21 VA said it believed it would not achieve full compliance until Dec. 31, 2023
- 5/23/22 Court extended the anticipated end of Consent Decree to Dec. 31, 2023
- 8/11/22 Public Status Conference in Richmond
- **12/16/22** Independent Reviewer's 21<sup>st</sup> Report: 42 non-compliant provisions Total of 126 provisions
- 2/17/23 VA requested relief for 45 provisions in *sustained compliance*
- 3/02/23 VA requested stay of that relief while parties work on resolution

#### IN THE UNITED STATES DISTRICT COURT FOR THE EASTERN DISTRICT OF VIRGINIA Richmond Division

UNITED STATES OF AMERICA, Plaintiff,

Civil Action No. 3:12cv59

v.

COMMONWEALTH OF VIRGINIA, Defendant,

and

PEGGY WOOD, et al.,

Intervenor-Defendant

ORDER

"Accordingly, the Court extends the anticipated end of the Consent Decree to July 1, 2022..."

March 11, 2021

This matter comes before the Court after a status conference in this case. In his December 15, 2020 Report, the Independent Reviewer reported that the Commonwealth had achieved "sustained compliance" with Sections IV. and VI.D. of the Consent Decree. (See ECF No. 383, at 21, 39.) At the status conference, the parties agreed. Accordingly, the Court FINDS the Commonwealth in compliance with Sections IV. and VI.D. of the Consent Decree and, RELIEVES the Commonwealth of those portions of the Consent Decree. (See Consent Decree at 33, § VII.C.) The Court commends the parties, and especially the Commonwealth, on a job well done as to those portions of the Consent Decree.

In his December 15, 2020 Report, the Independent Reviewer also reported that the Commonwealth remains out of compliance with many sections of the Consent Decree. At the status conference, the parties agreed and also reported that the Commonwealth would not be able to achieve full compliance by July 1, 2021—the date the Consent Decree identifies as when "[t]he Parties anticipate that the Commonwealth will have" achieved full compliance. (Consent Decree at 33, § VII.B.) Accordingly, the Court extends the anticipated end of the Consent Decree to July

#### March 18, 2021

#### IN THE UNITED STATES DISTRICT COURT EASTERN DISTRICT OF VIRGINIA Richmond Division

UNITED STA

Case 3:12-cv-00059-JAG Document 392 Filed 03/18/21 Page 11 of 14 PageID# 11013

COMMONW

Defend

Plainti

PEGGY WO

Interv

TO

By Ore

Settlement Ag

anticipated en

achieving con full year by Ju

Court

I. Factors the

The Co

necessary to a

indicators Th

The Court has noted that, in order for the Commonwealth to satisfy its obligations under the Settlement Agreement, it must achieve compliance and then maintain that compliance for one year thereafter. If the Commonwealth achieves first-time compliance with some provisions of the Settlement Agreement in December 2022 as expected, then one additional year will be needed for the Commonwealth to maintain and demonstrate compliance.

#### III. Conclusion

For the reasons stated above, the Commonwealth believes it will achieve full compliance with all terms of the Settlement Agreement by December 31, 2023.

Respectfully submitted,

FOR THE COMMONWEALTH OF VIRGINIA:

May 23, 2022

#### IN THE UNITED STATES DISTRICT COURT FOR THE EASTERN DISTRICT OF VIRGINIA Richmond Division

UNITED STATES OF AMERICA, Plaintiff,

Civil Action No. 3:12cv59

COMMONWEALTH O

v.

and

PEGGY WOOD, et al.

"Accordingly, the Court EXTENDS the anticipated end of the Consent Decree to December 31, 2023..."

Intervenor-Defendants.

#### ORDER

This matter comes before the Court following a status conference in this case. During the meeting, the parties discussed the Commonwealth's recent progress toward total compliance with the Consent Decree and the forthcoming twentieth report of the Independent Reviewer, due in June.

At the status conference, the parties agreed that the Commonwealth has yet to demonstrate sustained compliance with several provisions of the Consent Decree and will not do so by July 1, 2022. Accordingly, the Court EXTENDS the anticipated end of the Consent Decree to December 31, 2023, and retains jurisdiction of this action for all purposes until that date. If any party objects to either of these actions by the Court, that party SHALL file a written notice stating the basis for its objection within seven days of the entry of this Order.

#### Dec 13, 2022

#### REPORT OF THE INDEPENDENT REVIEWER

ON COMPLIANCE

WITH THE

SETTLEMENT AGREEMENT

UNITED STATES v. COMMONWEALTH OF VIRGINIA

United States District Court for Eastern District of Virginia

Civil Action No. 3:12 CV 059

April 1, 2022 - September 30, 2022

Respectfully Submitted By

Donald J. Fletcher Independent Reviewer December 13, 2022 Independent Reviewer's 21<sup>st</sup> report showed noncompliance with 42 out of 126 provisions.

#### IN THE UNITED STATES DISTRICT COURT EASTERN DISTRICT OF VIRGINIA Richmond Division

March 2, 2023

UNITED STATES OF AMERICA,

Plaintiff.

v.

COMMONWEALTH OF VIRGINIA.

Defendant.

and

PEGGY WOOD, et al.,

Intervenor-Defendants.

#### COMMONWEA

On February 17, 2023, pursuant to Commonwealth filed the Commonwealth Agreement, ECF No. 437 ("Request for R "During the status conference on February 23, 2023, the Parties and the Court discussed the Commonwealth's Request for Relief and a proposal to change the Independent Reviewer's review cycle. After the status conference, the Parties and the Independent Reviewer continued to discuss ... the review cycle, and the substance of particular compliance indicators."

of provisions of the Agreement that it has achieved and maintained compliance with for more than one year and that the Independent Reviewer has determined to be in Sustained Compliance.

During the status conference on February 23, 2023, the Parties and the Court discussed the Commonwealth's Request for Relief and a proposal to change the Independent Reviewer's review cycle. After the status conference, the Parties and the Independent Reviewer continued to discuss the Commonwealth's motion, the review cycle, and the substance of particular compliance indicators. The Commonwealth asks the Court to stay its ruling on the Request for Relief while the Parties continue to discuss these issues and work toward resolution. The United States assents to this request.

#### **People with Nursing Needs**

Compliance Indicator #18.9: 70% of individuals with nursing needs will receive at least 80% of their authorized nursing hours.

- That % (utilization) may not be the best way to measure whether a person's nursing needs are met.
  - For example: individuals might request more nursing hours in a week
    just in case they need them if their needs increase. Better to be safe
    than sorry. And then they may not end up using the nursing hours. In
    that case, their needs were met, but the hours were unused.
  - Another example: individuals might go into the hospital and not use their community nursing hours but their needs were met in the hospital even though their hours were unused.

# PART 2: AGREMENT TOPICS

#### **Waivers**

2012

➤ Waiver slots: 8,997

2022

**➤** Waiver slots: 16,939

Settlement Agreement required: 4,170

Virginia actually created: 7,589

# **Training Centers**

#### 2012

- > 5 Training Centers
- > Census = 1,084

#### 2022

- > 1 Training Center (SEVTC)
- $\triangleright$  Census = 68 (as of 2/27/23)

# **Group homes 5+ beds**

2016

> 2,446 individuals

2022

> 1,770 individuals

# **Integrated Settings**

Department of Behavioral Health and Developmental Services
Division of Developmental Services
HCBS Residential Settings Report 2/08/2023

Table 1: Number of Individuals per Residential Setting

	Integrate		
	d	Baseline 9	9.30.2016
Settlement Living Situation	Setting	#	%
Group Home	Yes		
(Less than or equal to 4 bed)		2,189	18.4%
Other Group Home	No		
(areater than 4 bed)		2,446	20.6%
Sponsored Residential	Yes	1,513	12.7%
Supported Living	Yes	50	0.4%
Living with Family *	Yes	5,459	46.0%
Living Independently	Yes	214	1.8%
Building Independence *	Yes	0	0.0%
Total		11,871	100.0%

		%
		Change
9.30.	2022	from
#	%	Baseline
		+46%
3,197	20.0%	
		-28%
1,770	11.1%	
1,998	12.5%	+32%
228	1.4%	+356%
7,789	48.8%	+43%
804	5.0%	+276%
162	1.0%	+ infinity
15,948	100.0%	+34%

## **Integrated Services**

#### **New Waiver Services Started in 2016:**

- Community Coaching
- Community Engagement
- > Community Guide
- Shared Living
- Supported Living
- Workplace Assistance

Services Active: 2021-11-01 to 2022-04-30

Table 1. Total number of unique individuals authorized for each Service Type. Total and by DBHDS Primary Region and Levels

Table 1. Total number of unique individuals aut							Total	lota
							SIS©	SISC
Service Type	Total	Region 1	Region 2	Region 3	Region 4	Region 5	Level 6	Level
Assistive Technology	317	73	114	17	41	72	40	3
Benefits Planning Services	100	28	27	4	16	25	1	
Center-Based Crisis Supports	15	2	1	8	4	0	0	
Community Coaching	265	78	43	46	55	43	21	6
Community-Engagement	2,296	733	318	451	245	549	64	11
Community Guide	72	14	33	3	8	14	1	
Community-Based Crisis Supports	83	8	30	23	20	2	0	2
Companion	259	27	203	2	1	26	6	2
Companion - CD	1,083	331	161	166	255	170	30	5
Crisis Support Services	18	2	16	0	0	0	0	-
Electronic-based Home Supports	76	17	39	3	0	17	3	!
Employment & Community Transportation	11	3	8	0	0	0	0	
Environmental Modifications	113	23	29	9	9	43	34	
Group Day Support	5,756	1,153	933	819	1,530	1,321	303	31
In-home Supports	1,978	275	324	447	228	704	96	88
Independent Living Supports	147	9	46	32	23	37	1	-
Individual & Family Caregiver Training	9	0	4	0	0	5	0	(
Integrated Group Residential	3,208	543	615	421	831	798	259	29
NonIntegrated Group Residential	1,997	431	371	290	570	335	134	6
Peer Mentoring	2	0	2	0	0	0	0	(
PERS	59	12	38	3	0	6	9	
Personal Assistance - AD	790	79	490	46	53	122	100	5
Personal Assistance - CD	3,967	1,124	662	823	686	672	518	23
Private Duty Nursing	348	35	159	34	47	73	270	
Respite	4,132	1,047	1,000	532	696	757	472	27.
Shared Living	3	0	0	1	2	0	0	
Skilled Nursing	203	55	35	67	5	41	80	
Sponsored Residential	2,248	591	113	594	326	624	272	27
Supported Employment, Group	363	26	128	7	135	67	1	
Supported Employment, Individual	777	228	137	140	187	85	12	2
Supported Living	172	46	21	9	76	20	0	
Therapeutic Consultation	2,128	329	592	259	565	383	98	34
Transition Services	1	0	0	0	1	0	0	
Workplace Assistance	56	33	11	8	13	1	0	
Total # of Unique Individuals	15,131	3,203	2,697	2,719	3,088	3,424	1,374	1,016

Community
Coaching = 265

Community Engagement = 2,296

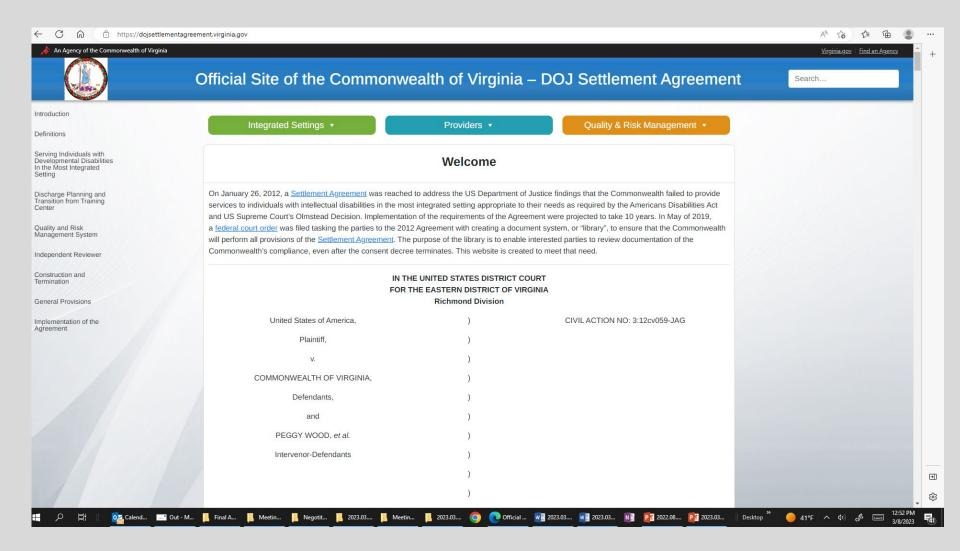
**Community Guide = 72** 

Shared Living = 3

Supported Living = 172

Workplace
Assistance = 66

#### **DOJ Library**



#### **DOJ Library**

#### 2012

Nothing

#### 2022

- > Created to provide reports on outcomes
- Also will contain charters, processes, tools, training materials, etc
- https://dojsettlementagreement.virginia.gov/

### **Crisis Services**

#### 2012

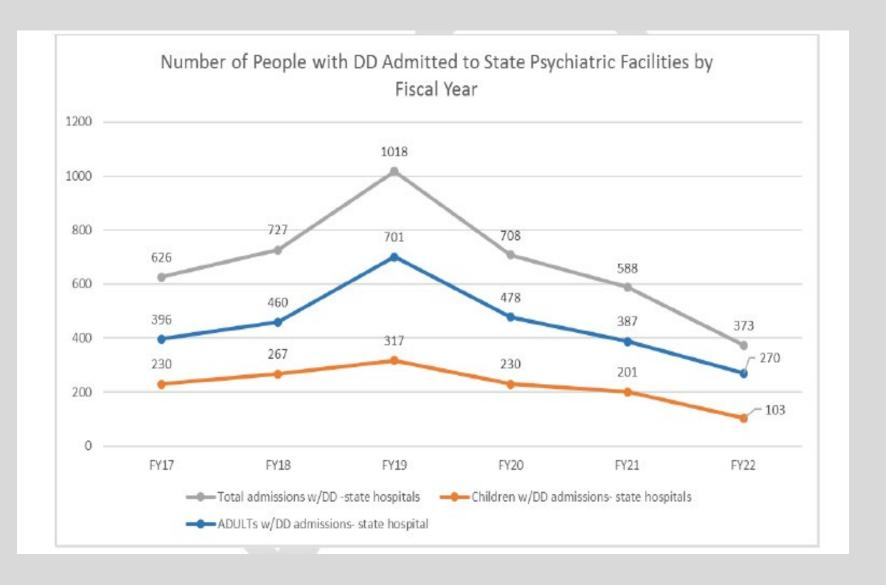
- CSB Emergency Services
- Psychiatric Hospitals

#### 2022

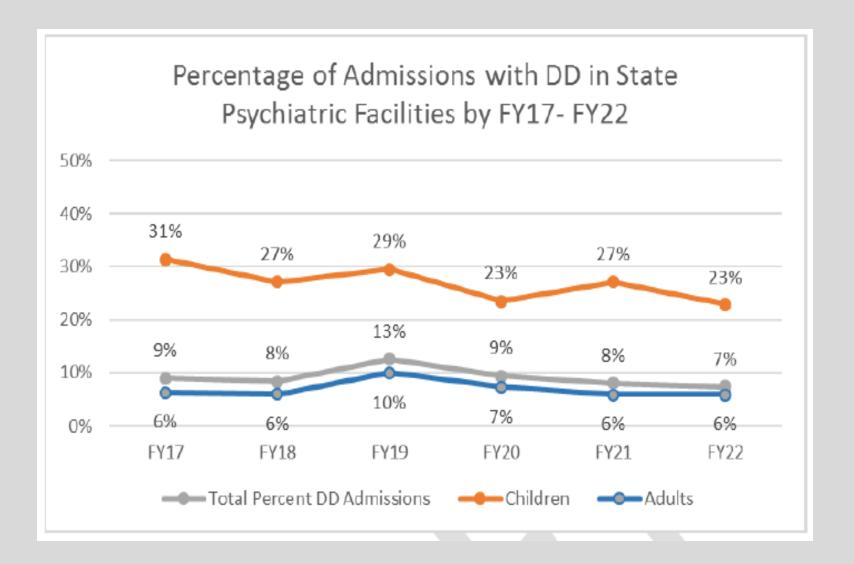
- > REACH Program
  - > 36 adult mobile crisis teams
  - > 36 children mobile crisis teams
  - > 5 adult Crisis Therapeutic Homes
    - Each home has 6 beds
  - > 2 Children Crisis Therapeutic Homes
    - Each home has 6 beds
  - > 2 Adult Transition Homes
    - Each home has 6 beds
  - > Out of Home crisis prevention for children

#### **Crisis Services**

Source: Supplemental Crisis Report found **DOJ LIBRARY** <a href="https://dojsettlementagreement.virginia.gov/dojapplication/provision/iii.c.6.a/">https://dojsettlementagreement.virginia.gov/dojapplication/provision/iii.c.6.a/</a>



#### **Crisis Services**



# **Independent Housing**

2012

Nothing

2022


- State Rental Assistance for 1,229 individuals
- **▶**1,654 individuals living independently
  - Settlement only required a pilot program for 28 people.

Source: **DOJ LIBRARY** 

https://dojsettlementagreement.virginia.gov/dojapplication/provision/iii.d.2-3/;

www.dbhds.virginia.gov/developmental-services/housing

# **Independent Housing**



#### DBHDS Independent Housing Outcomes Table December 2022

Baseline # of People in Settlement Agreement Population Living in their own	
home (as of July 2015)*	341
Number of People in Settlement Agreement Population Living in their own	
home with a resource created from the DOJ Settlement Agreement (after July	
2015)	978
Number of People in Settlement Agreement Population Living in their own	
home with another resource	553
TOTAL # of People in Settlement Agreement Population Living in their own	
home	1872
GOAL for People in Settlement Agreement Population Living in their own	
home by end of FY 2021	1,866
Percentage of Independent Living Goal Met to Date	100%
# of individuals in Application, Intake or Housing Search Process	108

# of Rental Assistance Resources Set-Aside for the Settlement Agreement	
Population	1229
Goal for Rental Assistance Resources Set-Aside for the Settlement Agreement	
Population by end of FY 2021	847
Percentage of Resource Goal Met to Date	145%

Data as of: 1/13/2023 Time: 9:00 AM

Source: **DOJ LIBRARY** 

https://dojsettlementagreement.virginia.gov/dojapplication/provision/iii.d.2-3/;

www.dbhds.virginia.gov/developmental-services/housing

# **Independent Housing**

#### Number of People Living Independently

	Target	Actual Outcome	Target	Actual Outcome
Fiscal Year	Proposed Number of people in Settlement Agreement Population living in Independent Housing each FY	Number of people in Settlement Agreement Population living in Independent Housing each FY	Cumulative Number of people in the Settlement Agreement population living in Independent Housing by Fiscal Year	Cumulative Number of people in Settlement Agreement population living in independent housing each Fiscal Year
Baseline	341	341	341	28
FY 2015	30	30	373	371
FY 2016	20	101	393	472
FY 2017	41	193	434	665
FY 2018	157	142	591	807
FY 2019	205	147	796	954
FY 2020	409	422	1,205	1,376
FY 2021	661	278	1,866	1,654

# **Indiv. and Family Support Program**

2012

Nothing

#### 2022

- > 4 Part-program
- > Part 1: funding program
  - Distributed approx. \$25M since 2012
- Part 2: Peer Mentoring/ Family to Family
- > Part 3: IFSP Council
- ➤ Part 4: My Life My

**Community Website** 

# **Indiv. and Family Support Program**

IFSP-Funding Program Summary 2013 – 2020

	IFSP-Funding Program Summary 2013 – 2020										
Fiscal	Applications Received	Applications Funded	Total Amount Awarded	Average Award Amount	Under 18	18 & over	Region 1 (Western)	Region 2 (Northern)	Region 3 (South western)	Region 4 (Central)	Region 5 (Eastern)
2013	982	802	\$1,814,000	\$2,261	558	344	100	190	107	265	140
2014	1545	1300	\$3,132,356	\$2,409	835	457	196	281	186	399	237
2015	5176	1202	\$3,000,000	\$2,495	832	368	192	295	178	290	246
2016	3170	2943	\$2,748,147	\$933	1997	966	483	820	347	636	657
2017	3045	2674	\$2,601,325	\$972	1695	981	453	745	363	603	512
2018	3538	3210	\$3,150,945	\$981	2177	1033	540	978	405	742	545
2019	4497	3028	\$2,998,243	\$990	3066	1431	745	1314	544	1072	822
2020	3646	2531	\$2,500,226	\$988	2532	1114	651	1137	429	842	587

**CUMULATIVE TOTAL** 

17690

\$21,945,242

# **Indiv. and Family Support Program**

#### IFSP-Funding Timeline January 2023

Version Date: 1/10/2023

Date	Event
January 23 <sup>rd</sup> at 9:00 a.m.	Application opens for individuals with Priority 1 status in new IFSP-Funding Portal in WaMS at <a href="https://www.dbhds.virginia.gov/waitlistforms">https://www.dbhds.virginia.gov/waitlistforms</a>
January 25 <sup>th</sup> at 9:00 a.m.	Application opens for individuals with Priority 2 and Priority 3 status in new IFSP-Funding Portal in WaMS at <a href="https://www.dbhds.virginia.gov/waitlistforms">https://www.dbhds.virginia.gov/waitlistforms</a>
February 22 <sup>nd</sup> at 5:00 p.m.	Application closes for individuals with Priority 1 status
February 24 <sup>th</sup> at 5:00 p.m.	Application closes for individuals with Priority 2 and Priority 3 statuses

# **Supported Employment**

#### 2012

- 154 <u>waiver</u> Indiv. Supported Employment (not incl. DARS)
- 806 people in sheltered workshops
- No data on total number of people with DD employed

#### 2022

- > 530 <u>waiver</u> Indiv. Supported Employment (not incl. DARS)
- ➤ 314 people in sheltered workshops
- ➤ 21% of people with DD employed (incl. DARS) (high of 24% pre-pandemic, which was ahead of the national average)

# Office of Integrated Health and the Health Support Network

2012

Nothing

2022

- Created to provide services to meet the needs of former residents of Training Centers, nursing facilities, and ICFs
  - Dental Services
    - 3,159 since 2015
  - Mobile rehab engineering (like fixing wheelchairs)
    - 8,643 repairs completed in FY 22
  - > Technical assistance for community providers (like nurses)
    - 46 meetings with 3,475 participants across trainings (not unique individuals) in FY 22

#### **People with Complex Medical Needs**

VA's Review (QSR): 57 people with complex medical needs for services provided from Jan - June 2021. Review conducted Nov 2021 - May 2022.

**Independent Reviewer's (IR's) Look Behind:** 32 of those 57 people, which allowed a generalized sample. Look behind review conducted Sept - Oct 2022.

#### **Positive:**

• The IR's nurse consultants agreed with the QSR reviewers that there were no unmet healthcare needs for 10 of the 32 people.

#### **Negative:**

- Of the 15 people his nurse consultants identified as needing <u>dental care</u>, the QSR reviewers did not identify 11.
- Of the 7 people his nurse consultants identified as needing <u>clinical assessments</u> <u>or consultations</u>, the QSR reviewers did not identify 6.
- Of the 5 people's <u>ISPs that needed modification</u> due to new or changed service needs, the QSR reviewers did not identify the 2 that had not been modified.

<sup>\*</sup> Numerous requested documents were not provided/ not provided in a timely manner. Therefore, it is possible that certain identified discrepancies in the respective findings were not actually discrepancies in fact but were the result of inconsistent sources of information.

#### **People with Complex Behavioral Needs**

Compliance Indicator #7.8: "86% of children and adults who are known to the system will receive REACH crisis assessments at home, the residential setting, or other community setting (non-hospital/non-CSB location)."

#### **OUTCOME:**

FY 21 Q1: 53%
 FY 22 Q1: 51%

FY 21 Q2: 34%
 FY 22 Q2: 36%

FY 21 Q3: 35%
 FY 22 Q3: 40%

FY 21 Q4: 42%
 FY 22 Q4: 36%

<sup>\*</sup>Data not verified by Independent Reviewer

#### **People with Complex Behavioral Needs**

Compliance Indicator #7.18: "[By March 31, 2022], 86% of those identified as in need of the Therapeutic Consultation service (behavioral supports) are referred for the service (and a provider is identified) within 30 days."

#### **OUTCOME:**

#### \*Data not verified by Independent Reviewer

Time period	Individuals who newly needed a behaviorist	Individuals who accessed a behaviorist within 30 days	% of individuals who accessed a behaviorist within 30 days
9/1/2020 - 2/28/2021 (6 mo)	601	271	45%
3/1/2021 - 8/31/2021 (6 mo)	639	222	35%
9/1/2021 - 1/31/2022 (5 mo)	387	231	60%
2/1/2022 - 7/31/2022 (6 mo)	675	432	64%

https://dojsettlementagreement.virginia.gov/dojapplication/provision/iii.c.6.a/

#### **People with Complex Behavioral Needs**

#### **Compliance Indicator #7.20 & #29.21:**

First, DBHDS will report the total number of people identified who needed Therapeutic Consultation in their ISP and how many of those people actually *received it*.

Second: At least 86% of people who need behavioral support services will receive the services that are "adequate and appropriately delivered," (i.e. good quality) using a behavioral quality tool.

#### **OUTCOME:**

- #1 No data. It was expected Nov. 2022 but DBHDS needed a unique billing code which it only created in September 2022.
- #2
- FY22 Q3: Based on 100 sets of Therapeutic Consultation records = 13% (13/100) were adequate
- FY23 Q1: Based on 100 sets of Therapeutic Consultation records = 41% (61/150) were adequate

### **Contact Information**

Kyle Smiddie (Attorney) Kyle.Smiddie@usdoj.gov Leia Washington (Paralegal) Leia.Washington@usdoj.gov

**Bo Tayloe (Deputy Chief)** 

Benjamin.Tayloe@usdoj.gov